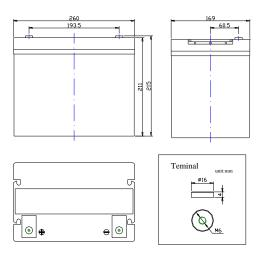


Specifications

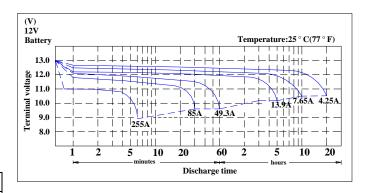
Nor	ninal Voltage	12V		
Rated Cap	pacity (20 hour rate)	85AH		
Dimension	Total Height (with terminals)	215mm(8.46 inches)		
	Height	211mm(8.31 inches)		
	Length	260mm(10.24inches)		
	Width	169mm(6.65inches)		
	Weight	Approx.25.1kg (55.34Ibs)		

Characteristics

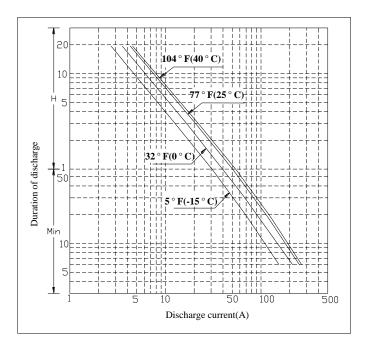
Cane	acity		20 hour ra	85AH				
Capacity 77°F(25°C)			10 hour ra	76.5AH				
		5 hour ra	69.5AH					
Internal Resistance			Full charg	5.3mΩ				
Conssitu officia		a	104°F (40°C	102%				
Capacity affected			77°F(25°C)	100%				
by Temperature (20 hour rate)		32 T (0℃)	85%					
		5°F (-15°C)	65%					
Self-Discharge 77°F (25°C)			Capacity a	91%				
			Capacity a	82%				
			Capacity a	64%				
Standard Terminal			M6					
Max. Discharge Current 77°F (25°C)			1000A (5s)					
			(*)					
Performance		(Crank 30-sec amps to	600A				
		(.	Cold Cra 30-sec amps to	510A				
Reserve Capaci (Minutes to 10.5V at 8			ty	@ 25Amps	145Min			
			0°F(27°C)	@ 75Amps	34Min			
Charging (Constant	Cycle		Initial Charging Current 30A Or Small 14.5V~14.9V/77 F (25°C)					
Voltage)	Float		13.6V∼13.8V/77°F (25°C)					



Discharge characteristics $77^{\circ}F(25^{\circ}C)$



Duration of discharge vs. Discharge current



Constant Current Discharge Rating Amperes @ 77 °F (25°C)

Cut off voltage V/cell	15M	30M	45M	1H	2Н	3Н	5H	8H	10H	12H	20H	24H
1.75V	123	79	58	48.3	25.6	19.2	13.5	9.2	7.65	6.52	4.25	3.56

FULLRIVER

DC BATTERIES